

# LVR316-SA

### StopAire Low Voltage Downlight for New Construction

### Specifications/Features

### Housing

Solid housing design stands up to tough installation challenges. Versatile mounting features provide fast installation.

For solid or suspended ceilings.

Conforms to Washington State Energy Code (WSEC) for low air infiltration. StopAire rated for air-tight applications.

Lamp housing is removable through ceiling aperture for access to junction box.

J-box has (3)  $1/2^{"}$  knockouts with spring latch access plates.

Housing adjusts to various ceiling thicknesses with three (3) screws. Reversible dual extension hanger bars span 15" - 25-1/4" with integral holding spikes for easy mounting to wood joists. Hanger bars may also be extended to rest on T-bar ceilings (optional clip-on T-bar hangers available).

### Lamp/Electrical

(1) 10W Max. or 50W max.; 12V MR16, GU5.3 base.

Procelain Halogen socket with spring clip, rated 200°C.

Class H Magnetic transformer, thermally protected. Mounted to junction box cover for snap on/off convenience.

Approved for (5) #12 AWG (max.) branch through-circuit 90°C wiring. Can be used with low voltage magnetic dimming controls for optimal control of illumination.

### Mounting

Dual extension hanger bars span from 15" to 25-1/4" with reversible placement feature. Integral holding spikes for easy mounting to wood joists.

Hanger bars may be extended to rest on T-bar grid.

### Trims

Baffle, multiplier, wall wash, accent and adjustable trim options available to suit a broad range of applications. See "Trims for 3" Low Voltage Recessed Housings" spec sheet for details.

### Warranty

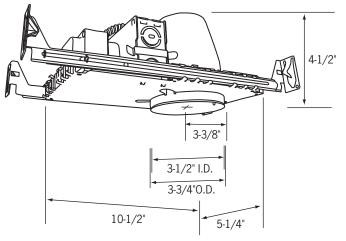
This fixture is covered by ConTech's full one year replacement guarantee after date of purchase.

Transformer has a one (1) year warranty.

**Ordering Information** 

### Listing

cCSAus Certified. Suitable for damp locations.



Ceiling Opening: 3-7/8" Max. Ceiling Thickness: 1/2" - 1-1/4"

Example Order: LVR316-SA	CTR306-P	
Housing/Voltage/Wattage	Trims	Options
LVR316-SA 10M - 120V/12V/10W LVR316-SA - 120V/12V/50W	For Trims, see "Trims for 3" Low Voltage Recessed Housings" spec sheet.	HB-24- 27" Flat Hanger Set for RL-KITHB-30- Optional T-Bar Hanger SetHBC-24- 25" C-Channel Hanger Set for RL-KITRL-KIT- Commercial Mounting Brackets

Туре \_\_\_\_\_

Project \_\_\_\_\_

Catalog No.\_\_\_\_

Type \_

Proiect \_\_\_\_

## Trims for 3" Low Voltage Recessed Housings

- All CTR3 Series Trims are cCSAus Certified and Suitable for Damp Locations; only Shower Trims are Wet Location Listed
- All Trims have White Trim finish unless specified

CONTECH | a LEVITON

l company

IGHTING

• For Trims designed for use with MR16 Lamps, ConTech Lighting provides a clear, Tempered Safety Glass Lens that should only be used with open MR16 Lamps; not with MR16 Lamps that contain an integral Glass Lens

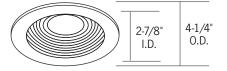
- If use of MR16 with Front Glass is required, remove the factory provided Safety Lens; Lens should also be removed when using MR16 LED Lamps
- Consult factory for LED Lamp compatibility

4-1/4"

0.D.

1-3/8" x 2-1/2"

Oblong Slot

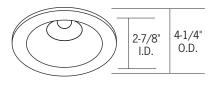


### **CTR301 Series**

Adjustable Baffle

15° Vertical swing, 45mm lens. Trim can hold up to two (2) lenses with stepped lens holder (included). Insert 45mm lens on lower level of lamp seat, instert 50mm lens onto higher level.

CTR301-WHT - Adjustable White Baffle

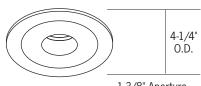


### **CTR302 Series**

Adjustable Multiplier

37° Vertical adjustment, 45mm lens. Trim can hold up to two (2) lenses with stepped lens holder (included). Insert 45mm lens on lower level of lamp seat, instert 50mm lens onto higher level.

CTR302-B-BLKN	-	Black Reflector, Black Trim
CTR302-P-CLR	-	Clear Reflector, White Trim
CTR302-P-BLK	-	Black Reflector, White Trim
CTR302-P-WHT	-	White Reflector, White Trim
CTR302STCLR	-	Clear Reflector,
		Brushed Stainless Steel Trim



Internal 50° swing adjustment (25° from Nadir),

maximum beam area adjustment for either wall

wash or concealed accent lighting effects. Black

- White Slotted Wall Wash

external 358° rotation. Slot aperture permits

### CTR305 Series Pin Spot

CTR303N Series

Slotted Wall Wash

interior surface.

CTR303N-P

Downlight Only, 50mm Lens. Trim can hold up to two (2) lenses with stepped lens holder (included). Insert 45mm lens on lower level of lamp seat, instert 50mm lens onto higher level.





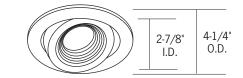
**CTR312** Flat Glass Etched Glass for light diffusion. CTR312-P - Flat Glass, White Trim



### CTR311FR

Frosted Flat Glass Shower Light Shower light trim, double neoprene gasketed. cULus Listed for wet location.

CTR311FR-P - Frosted Flat Glass Shower Light, White Trim

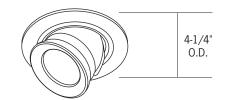


### **CTR307 Series**

Adjustable Pin Spot

Deep baffle for maximum lamp concealment. May be used as a pin spot style downlight or an adjustable accent light. 35° Vertical adjustment. 45mm Lens. Trim can hold up to two (2) lenses with stepped lens holder (included). Insert 45mm lens on lower level of lamp seat, instert 50mm lens onto higher level.

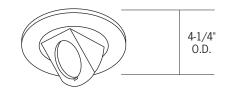
CTR307-B - Black Baffle, Black Trim



### **CTR325 Series** Fully Adjustable

Die cast, fully adjustable, round lampholder and backplate. Easy relamping with twist-off front retaining ring. Unsurpassed aiming flexibility: 87° vertical, 359° rotational. 50mm lens.

CTR325-B - Black CTR325-P - White



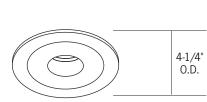
### CTR324 Series

Fully Adjustable

Unsurpassed aiming flexibility: 87° vertical, 359° rotational. Front access, spring latch lamp retainer ring, black finish (optional white retainer rign available: 1623/24 WHITE, ordered separately). Exclusive stainless flat springs insure firm, close-to-ceiling mounting. Accepts only one 47mm lens; if louver is required (FA-16 45MM), remove safety lens and use front glass MR16 lamp.

CTR324-P - White





1-3/8" Aperture