# WayFLex Baffle Slim Downlights




Direct mount, slim profile downlight for installation flexibility and enhanced visual comfort



## Wayfle Slim Downlights









 Designed for a wide range of applications: Residential, Multi-Family, Hospitality, and Light Commercial spaces

- Can be used in Retrofit, Remodel or New Construction applications
- Five Color selectable CCT with 90+ CRI
- Die-cast regressed baffle trim provides enhanced visual comfort
- Slim design requires only a 2-inch plenum and eliminates the need for a recessed housing



## Round Downlights

- 4-, 6- and 8-Inch Diameters
- Delivering between 900 and 1400 Lumens

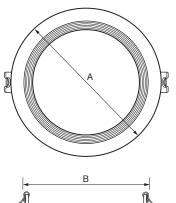


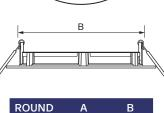
soft, uniformly lit surface

### **Square Downlights**

- 4- and 6-Inch Squares
- Delivering between 850 and 1100 Lumens







5-1/16"

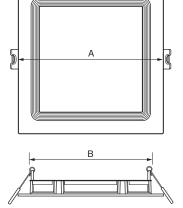
7-3/16"

9"

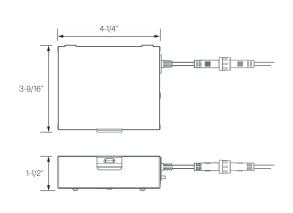
4-1/8"

6-1/8"

8-1/8"



SQUARE	А	В
WFBS4	5-1/16"	4-1/8"
WFBS6	7-1/4"	6-1/8"









STAR®



Compliant





### ORDERING INFORMATION

Example Order:

WFBS4

SW5C12D

MW

**Round Housings** 

**WFBR4** - 4 - In.: 11W / 900Lm

WFBR4

WFBR6

WFBR8

**WFBR6** - 6 - In.: 14W / 1200Lm

**WFBR8** - 8 - In.: 18W / 1400Lm

Square Housings

**WFBS4** - 4 - In.: 11W / 850Lm

WFBS6 - 6 - In.: 14W / 1100Lm

Color Temp/CRI

SW5C - 5-CCT Selectable / 90+CRI

2700K|3000K|3500K|4000K|5000K

Driver/Dimming

12D - 120V TRIAC Dimming (Forward/Reverse Phase) Finish

MW - Matte White

Nominal lumen values based on 3000K performance; see photometric test results specification sheets for additional information

### **ACCESSORIES**

**New Construction Mounting Plate** 

WFRPLU - Universal Fit New Construction Mounting Plate for Round Downlights



Driver / Junction Box Extension Cables

WFEC6 - 6 Ft Extension Cable WFEC10 - 10 Ft Extension Cable

WFEC20 - 20 Ft Extension Cable



Trim Insert

WFBR4TI - 4-In. Round WFBR6TI - 6-In. Round

WFBR8TI - 8-In. Round WFBS4TI - 4-In. Square WFBS6TI - 6-In. Square Finish

B - Black **BZ** - Bronze

NK - Brushed Nickel



Black



Bronze





Brushed Nickel



ConTech Lighting combines the latest energy efficient technology and design styles to create an extensive range of attractive and sustainable luminaires, including many that can't be found anywhere else. We believe that lighting can be environmentally responsible and energy efficient while providing high-quality performance and outstanding aesthetic design.

Our responsive, personalized customer focus and market expertise represents an oasis of outstanding service in an industry that values it, but frequently doesn't receive it. Lighting is more than numbers on a specification sheet and changes are constantly developing, meaning each project can bring its own unique challenges. Our sales professionals and in-house teams stand ready to provide responsive and personalized support that you can trust from concept to completion. We welcome you to lean on us Monday through Friday, 7:30am till 5:30pm CST at 847.559.5500.











